



The premium range

Bravo Series

IMPROVED WORKFLOW AND PERFORMANCE



Bravo Series

This premium range of carts offer class leading standards of organisation and function, allowing critical care departments to reliably achieve improved workflow and performance







Bravo Series

Emergency Carts

KH810S

Features


- Precision-welded steel frame with high-impact panels
- Easily manoeuverable with excellent stability
- Seal system with central locking drawers
- Expansive work area with slide-out utility surface
- Flexible divider system

Included

- Cardiac Board
- Extended Utility Surface
- · Defibrillator Shelf
- · IV Pole
- · Oxygen Bottle Holder
- · Self Closing, Soft Close Drawers
- Waste Bin with Lid
- 4x 125mm Castors, 2 with Brakes

Code	KH810S	
Dimensions	790mmL X 610mmW X 1000mmH	
Drawers	5	
Drawers Layout	2x75mm 2x160mm 1x250mm	







Bravo Series

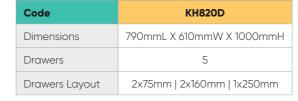
Anaesthesia Carts KH820D

Features


- Precision-welded steel frame with high-impact panels
- Easily manoeuverable with excellent stability
- Digital lock system
- Expansive work area with slide-out utility surface
- Flexible divider system

Included

- Tilt Bins
- Extended Utility Surface
- Self Closing, Soft Close Drawers
- Waste Bin with Lid
- 4x 125mm Castors, 2 with Brakes









Bravo Series

Medication Carts

KH830D and KH840D

Features

- Precision-welded steel frame with high-impact panels
- Easily manoeuverable with excellent stability
- Digital lock system
- Expansive work area with slide-out utility surface
- Flexible divider system

Included

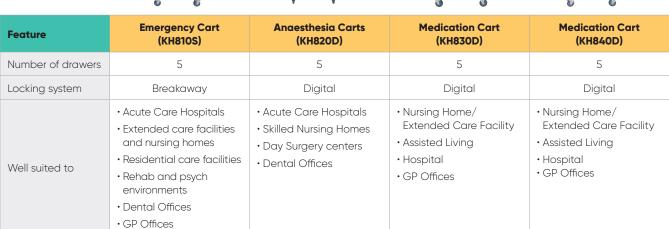
- · Extended Utility Surface
- · Self Closing, Soft Close Drawers
- · Waste Bin with Lid
- 4x 125mm Castors, 2 with Brakes

Code	KH830D	KH840D
Dimensions	790mmL 610mmW 900mmH	790mmL 610mm W 1000mmH
Drawers	5	5
Drawers Layout	3x75mm 1x160mm 1x250mm	2x75mm 2x160mm 1x250mm









Please contact **customerservice@kcare.com.au** or call **1300 783 783** to find out more information on specific models in each range.







