Vandal Resistant Corner Basin



HBVRC-W HBVRC-F

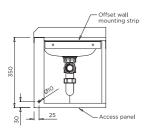


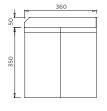
To order this item please advise:

- · Wall Mounted (HBVRC-W) or Pedestal (HBVRC-F)
- · If Pedestal model, front or rear fixed
- · Tapware and tap hole details (if required)

Product Info:

- · Wall Mounted and Pedestal models
- · Plumbing & wall fixings hidden within shroud
- · Supplied with 1 or 2 tap holes
- · 40mm waste supplied
- · Front fix models supplied with access panel
- · Optional tapware (seeTapware





Rear Elevation

RHS Elevation

INSTALLATION NOTES

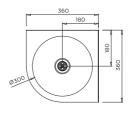
1) Fixture strength is ultimately determined by the load capacity of the supporting structure (noggins recommended for stud walls) and use of appropriate fixings. 2) Basin is secured to wall with an offset bracket positioned behind the rear/top of the basin. 3) Trap and fixings (other than offset bracket) not supplied.

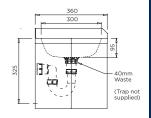
For HBVRC-W: Two additional fixing points are integrated into the basin body near the base. Remove access panel in base to fit off plumbing and wall fixings then replace panel.

For HBVRC-F: Front fixed model is supplied with a side access panel. Rear fixed model supplied without access panel. Six additional fixing points are integrated into the sides of the basin body and three in the base.



Due to ongoing research and our commitment to product development, details are subject to change without notice. Details accurate at time of print

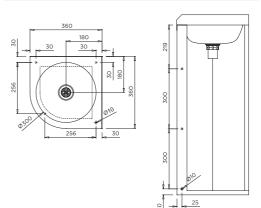


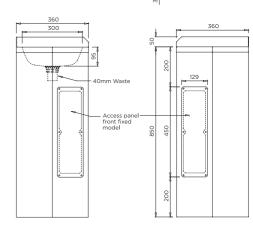


Plan

LHS Elevation

HBVRC-W (Wall Mounted model)





HBVRC-F (Floor Mounted/Pedestal model)

Please refer to britex.com.au for the most current product information Allow +/- 5mm tolerance for dimensions and setouts shown in product literature