

# **CTE** TRAGGESS 230

23 m of working height, an impressive outreach of 12 m with 200 kg of basket capacity. < 3 ton weight easy for your transport solution.



Unrestricted working area



Winch with 230kg lifting capacity



The most versatile stabiliser configuration



Doorway access



- » Articulated boom (two elements) + telescopic boom (main boom + 2 extension) + jib
- » Sigma boom movement enabled by connecting rods
- » 360° non continuous turret rotation on bearing turntable
- » Proportional electro-hydraulic controls in basket
- » Engine start and stop controls from basket
- » Basket base in composite material with aluminium guardrails (1300 x 700 x 1100)
- » 90° right + 90° left hydraulic basket rotation (option)
- » Basket load sensing device
- » Radio remote control
- » Dual drive speed
- » Narrow jacking facility
- » Extending width tracks
- » 110V 2.2 kW electric auxiliary motor
- » Automatic hydraulically actioned basket levelling
- » N° 4 hydraulic outriggers with ground pressure sensors
- » Hour meter
- » 110 V AC EC electrical socket in the basket
- » Standard boom colours blue (RAL 5017) or white (RAL 9003)
- » EN 280:2013 CE certified
- » Gradeability approximately 31%
- » Electro-hydraulic steering from the ground with radio control
- » Drive speed max 1.25 mph
- » 4 stabilization areas with hydraulic placement

### **ENGINES**

- » Honda 15 Hp petrol engine
- » Kubota diesel engine
- » 48V 300 Ah Lithium battery







watch the video



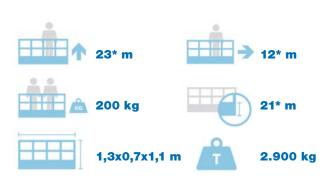






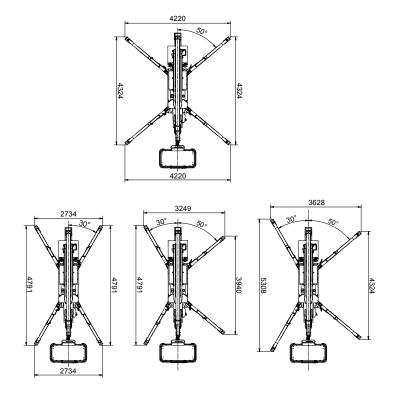
## **WORKING ENVELOPE**

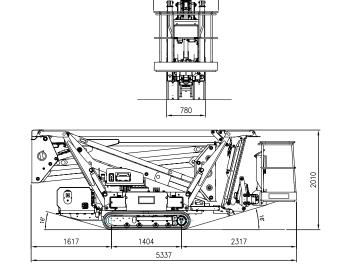
# #320° 3 2 1 0 1 2 3 4 5 6 7 8 9 10 11 12 13 25 24 23 22 21 19 18 17 16 15 200 kg 14 13 17 16 5 4 3 2 1 0 1 2 3 4 5 6 7 8 9 10 11 12 13



 $<sup>^{\</sup>star}$  outreach and height max values and repeatability can change within  $\pm\,3\%$  due to manufacturing variation and working condition.

## **OUTRIGGER FOOTPRINT**

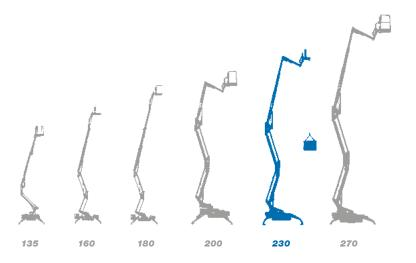




Product specifications are subject to change without notice or obligation. Technical features and drawings in this brochure are for illustrative purposes only \_TRACCESS 230 - ed. 08/22



## Track-mounted range from 13 m to 27 m



- ★ Most versatile boom configuration
- ★ Most compact machines in class
- **★** Clean top boom
- ★ Friendly to use intuitive controls
- **★** Easy maintenance
- ★ Excellent boom rigidity during operation
- ★ Versatility of engines and versions



# We are CTE, one of the largest european groups in the field of lifting and handling of materials and people.



After sales assistance



Service spare parts



Scheduled maintenance



On-site assistance



Authorized workshops

Efficient services, innovative technical solutions, timely assistance, professional advice and training: 'Work Becomes Easy' is all this. A style, a philosophy at the heart of which are our customers, their safety, their quality of life. For this reason there is a group in CTE united by ideas, motivation and passion to simplify the work of companies active in the lifting of people and objects.



