

## **Specifications**

**Eave height:** 

2.40m

Span width:

5.00m

Peak height:

5.57m

Ridge height:

5.57m

**Bay distance:** 

5.00m

**Roof pitch:** 

40°

Longest component:

5.00m

Minimum length:

5.00m

Maximum length:

Multiple configurations possible

Max allowed wind speed:

80 km/h (0.30kN/m<sup>2</sup>)

Main profile size:

130/70/3mm

**Eave connection type:** 

Internal Galvanised Steel Insert

**Aluminium type:** 

European - Hard Pressed Extruded Structural Aluminium

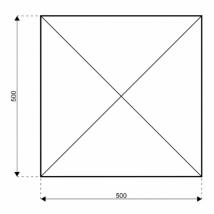
Connecting components:

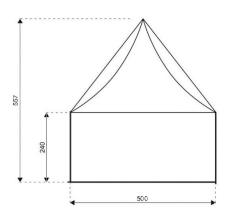
European - hot dipped, structural grade corrosive resistant galvanised steel

Roof covering type:

Premium grade, high gloss white, PVC coated polyester fabric - UV resistant and flame retardant according to: DIN 4102 B1, M2; BS 5438/7837; USA NFPA701.





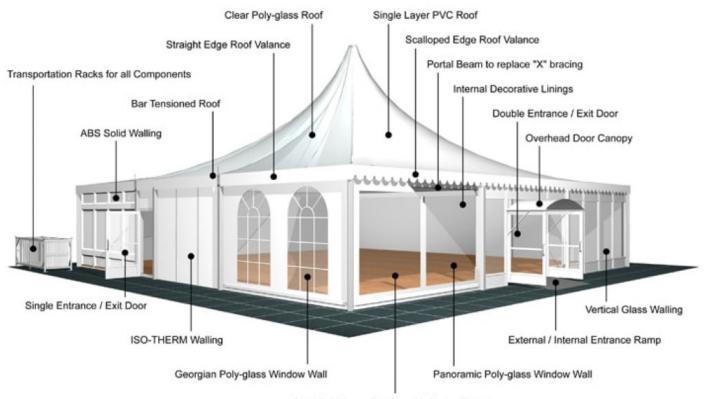


Central America

Greece



## **Accessories**



Steel Sub-frame Flooring with Timber Boards, Aluminium Cassette Flooring with Ply Boards or Heavy Duty Floor System

Central America

Greece