LUMINOUS HEATER RI



- ✓ Exceptional heating comfort even with high hanging height
- ✓ Extended operating life
- ✓ Installation simple
- ✓ Lightweight and powerful appliances
- ✓ Double speed option
- ✓ Ionisation safety system















OPERATION AND BENEFITS



Infrared heating solution brings **comfort** directly to the end users level and limiting heat losses then generating **energy savings**. The SBM solution is efficient even for not insulated buildings with height from **4 to 25 m** or **outdoor heating**.

DIMENSIONS

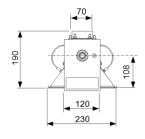
RI 12 and RI 16

A

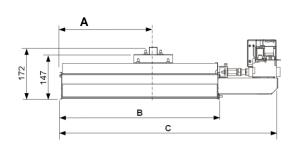
B

C

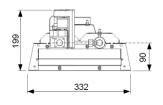
RI 12 and RI 16



RI 24 and RI 32



RI 24 and RI 32



TECHNICAL DATA

MODEL	RI 12	RI 16	RI 24	RI 32
Heat input with Natural gas (MJ/h)	15.0	23.0	30.0	46.0
Heat input with LPG (MJ/h)	18.4	24.3	36.8	48.6
GAS				
Number of burner(s)	1	1	2	2
Inlet gas pressure with Natural gas (kPa)	1.13			
Inlet gas pressure with LPG (kPa)	2.75			
ELECTRICITY				
Electrical supply	230V (+10% - 15%) – 50Hz			
Electrical consumption* (VA)	19	19	19	19
DIMENSIONS				
Weight (kg)	3,9	4,4	6,1	7,3
A (mm)	235	343	206	313
B (mm)	469	596	411	536
C (mm)	630	755	606	731

^{*}Nominal electrical consumption

AGA certificate number: AGA 7278G

NOx class emissions: 4 (<100 mg/kWh)

