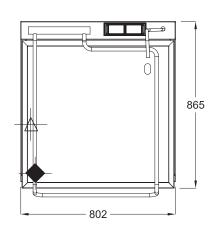
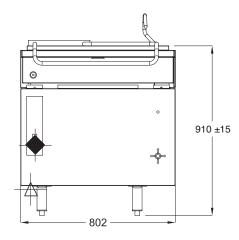


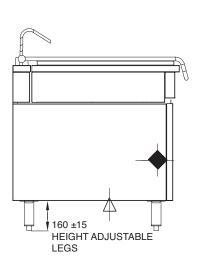
800 SERIES PRATT PAN

TPE80 - Electric

- · Capacity of 60 litre Stainless Steel Pan
- IOmm thick Duplex seamless Stainless Steel base provides improved heat retention, even heat and ease of cleaning
- · Electric tilt as standard
- · Thermostatically controlled
- · Ergonomically designed counter balanced lid with heavy duty hinge
- · Heavy duty fully welded Stainless Steel frame ensures rigidity and durability







TPE80

SPECIFICATIONS

Dimensions (WxDxH)	802 x 865 x 920 mm
Working height	825 mm
Pan Size (WxDxH)	695 x 670 x 195 mm
Capacity	60 L

Electrical Wire Inlet (I2kW/3 Phase)

→ I/2" Pipe Water Inlet

Electric Connection	3 phase, 415V+N+V
Rating	I2 kW
Weight	159 kg
Packed	0.6 m ³

Australia's premier food service equipment manufacturer











