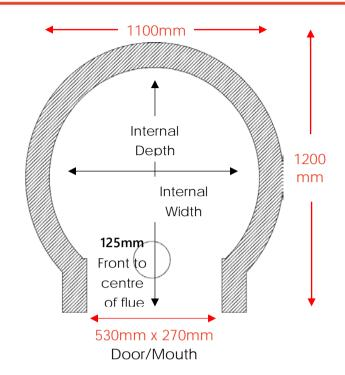
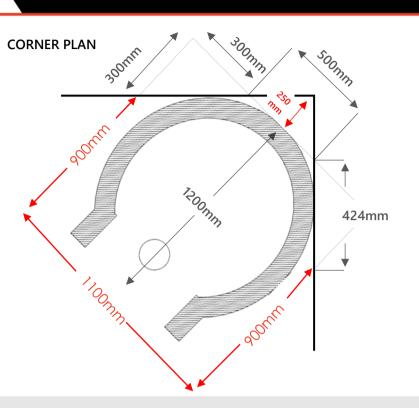




SPECIFICATIONS - Midi Model





OVEN SPECS OVERVIEW

External Measurements

External width: 1100mm External depth: 1200mm External height: ≈620mm

Internal Measurements

Internal width: 830mm Internal depth: 1000mm Internal height: 440mm

Door/Mouth Measurements

Width: 530mm Height: 270mm

Stainless Steel Flue Measurements

Length: 1000mm Diameter: 6" (approx 152mm)

Weight

Completed unit (including slab) ≈ 600kg

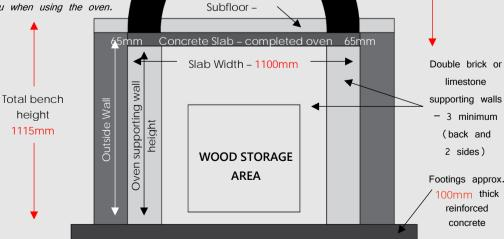
BASE CONSTRUCTION MIDI MODEL

Slab dimensions for completed oven -1100mm wide x 1200mm deep x 65mm thick*

*Slab is provided with completed ovens only. If making your own slab we recommend 100mm reinforced concrete.

NOTE Bench and wall heights are a guide only - you can





NOTE The aim is to have the benchtop level with the oven floor. Therefore the outside wall should be total bench height less thickness of whatever you are using to finish your benchtop eg. tile thickness.

Total height of

oven including

slab, flue and

hat