MicroPower 15 t The best for micro injection molding

world of innovation



PRECISE – EFFICIENT – ECONOMICAL

The optimum for all types of micro parts

The advantages

- » Reliable injection molding technology for shot weights from 0.05 to 4 g
- » 2-step injection unit with screw plasticizing and plunger injection
- » Energy-efficient, all-electric "Drive-on-Demand" motor system
- » Innovative 5-point toggle lever clamping unit
- » User-friendly through new Unilog B8 control system with integrated assistance systems
- » Compact machine cell to accomodate a rotary table, robot, quality accurance system and conveyor belt inside the machine
- » Matching integrated auxiliaries available (material dryer, material loader and temperature controller)
- » Easy conversion into a clean room cell by adding a laminar flow unit
- » Also as 2-component machine with second injection module and an adjusted rotary table available

The machine series

MicroPower standard: 1 clamping force size - 15 t

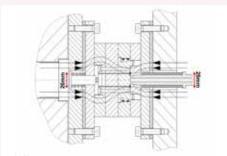
MicroPower Medical: for clean room applications - 15 t

MicroPower Combimould: for multi-component injection molding - 15 t













MicroPower

The system highlights

- » Clamping unit all-electric with optimal access The MicroPower clamping unit is a 2-platen system, in which the clamping force between the nozzle and the toggle lever side is transmitted by a U frame element. The moving platen is driven by an integrated, highprecision 5-point toggle lever. It moves the mold platen guided with high precision on linear bearings smoothly and with high dynamism.
- Plasticizing unit: best control of micro quantities
 Three injection unit sizes are available for MicroPower
 machines, with shot volumes ranging from 1.2 to 4
 cm³. In all three of these aggregates, plasticizing is
 effected by a 14 mm 3-zone screw with a 20:1 L/D
 ratio. Injection takes place via a plunger either 5 or 8
 mm in diameter, with injection pressure of up to 3000
 bar and with an injection speed of up to 750 mm/s.
- » Small platen drillings optimal force transmission The small through holes of only 26 mm in both mold platens enable optimal clamping force transmission into the mold, thus providing ideal conditions for high precision and long service life of the molds.
- » All-in-one production cell available on request The MicroPower system is totally modular. Therefore it can be extended into a complete production cell inside the standard machine frame by adding a WITTMANN SCARA robot, a rotary table, an optical parts inspection system and a conveyor belt or glass container for finished parts.
- » Clean room-compatible standard concept
 The standard machine frame is designed for easy
 cleaning. Without any structural alterations, it can be
 combined with a laminar flow unit, which supplies
 class 7 clean air according to ISO 14644-1 standard.
 Hygienic depositing of the finished parts is possible
 within the clean room cell strictly according to cavities
 in an 8-compartment depositing unit with glass
 containers.

CLAMPING UNIT

Free mold space

High precision

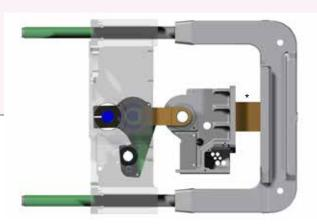
The MicroPower clamping unit meets the most stringent requirements for precision in movements and automation options. Its high standard of precision is achieved by guidance of the system platen on the clamping side and the mold carrier plate on the same linear bearings. The central positioning of the toggle lever inside the U frame clamping unit ensures symmetrical clamping force transmission into the mold.

One machine size as standard

- The clamping unit is available with 15 t clamping force.
- The mold platens on the ejector side come in one uniform size of 240 x 248 mm as standard.
- The width of the fixed platen is 240 mm.The maximum daylight between platens is 400 mm.

Free access and flexible automation

- Thanks to the U frame, the mold space remains free of
- Ample space is provided on both sides of the U frame for the installation of a rotary table (rotation diameter 443 or 466 mm), a parts handling robot and other auxiliaries for quality inspection and parts depositing.





INJECTION UNIT

Specially designed for micro parts





» Injection unit for extremely small quantities
The MicroPower injection unit is equipped
with a two-step plasticizing and injection
unit. It is available in three sizes.
What all three sizes have in common
is their 14 mm plasticizing screw for
processing standard-size granulates.
The injection plunger comes in
different sizes. They are available
for shot volumes ranging from

1.2 to 4 cm³.

One system for 3 shot volume levels

The MicroPower plasticizing and injection aggregate is a 2-step unit. Step one is plasticizing with controlled back pressure. Step two is a separate plunger injection unit. The plunger of this aggregate functions simultaneously as a shut-off device to separate the melt channel of the plasticizing unit from the injection unit. Behind the injection plunger, an injection pressure sensor is located, which actively regulates the injection process and thus controls the precision and consistency of the molded parts.

The advantages of the MicroPower injection unit

- » Low-stress metering at low pressure
- » System without check valve, therefore no damage to materials through shear stress
- » FI-FO injection process (first in first out)
- » Minimal pressure loss during injection
- » Extremely small melt cushion, consequently high temperature stability of the shot volume
- » Shot weights below 50 mg possible
- » All standard granulates can be processed.




Anti-wear options

In addition to the high-quality standard finish, an extensive range of optional versions with extra anti-wear and/or anti-corrosion protection is available. Pre-defined option packages and a selection matrix facilitate the choice of the right version.

CLAMPING UNIT – COMBIMOULD SOLUTION

Fast rotary unit

The all-electric rotary unit is laid out for running in the +/- 180° mode. The rotary table features high dynamism, flexibility, operational safety and mold protection packed into a minimum of space. The robust basic structure provides optimal clamping force transmission. In combination with the backlash-free toggle lever, it thus enables extremely energy-efficient operation of the machine. The direct drive situated behind the rotary table combines ultimate precision with high rotary speed.



» Highly dynamic electric servo drive

- Short rotary times
- Parallel movements possible
- Short cycle times

» Short changeover times

- Optimal accessibility
- Easy mold insertion and removal
- Direct plug-in media connections for pneumatic systems/water
- Media supply via covered energy chain

» Great flexibility

- Location of ejector in both injection stations
- Servo-electric ejector control for ultimate precision
- Use as a 2x1-component machine also possible

» Sensitive and accurate

The rotary plate moves virtually without friction on its linear bearings. The mold protection system is very finely adjustable and thus ensures optimal mold protection.

» Clean room-compatibility as standard

- Smooth surface for fast cleaning
- Encapsulated structure
- Stainless steel cover

INJECTION UNIT – COMBIMOULD SOLUTION

Designed for molding micro parts

Willmann

2-component injection molding

A 2-component machine also is available by combining two injection aggregates placed next to each other and using a rotary table inside the clamping unit.

» Parallel operation of the injection units possible In the MicroPower Combimould machine, both plasti-cizing and injection units can be operated parallel to each other. This equally applies to the ejectors, core pulls and air valves, which can be operated parallel to the clamping movement.

» H-H configuration

Two parallel horizontal aggregates

- Both aggregates moveable individually
- Effective thermal separation of the aggregates



» Flexible, modular, compact

- Fast changeover between the injection units (PIM, LIM, thermoplastics)
- All standard granulates can be processed.
- Part weights below 50 mg possible
- Easy barrel change

» Ultimate prescision

- 2-step screw-and-plunger system
- Minimal injection times
- Optimal injection pressure control combined with highly dynamic changeover to holding pressure.



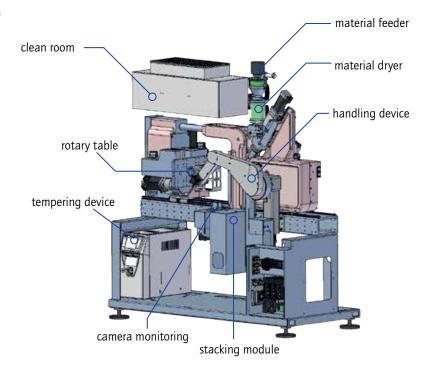
MicroPower

Production cell "ex works"

The production cell concept is an "ex works" solution for MicroPower injection molding machines.

The advantages of the MicroPower production cell

- » Machine frame closed on all sides as standard. Thus molding of the micro parts takes place in an isolated environment.
- » The enclosed machine cell is designed to provide space for additional equipment modules inside the standard cell.
- » The enclosed cell can be fitted with a clean room module. It consists of a suction filter and a ventilation unit for laminar air flow through the machine.
- » Cost benefits, since all danger areas are covered and certified ex works.
- » MicroPower clean room production cells are suitable for producing micro parts for medical technology, as well as the electronics, watch making and optical industries.
- » CE mark included for every machine with an insider solution. No separate costs for individual examinations.



CE-certified by type examination





OPTIONEN


Flexible – proven – powerful













MicroPower

The option highlights

» Rotary table

The rotary table enables use of 2 bottom mold halves to achieve shorter cycle times on the one hand, and on the other hand to implement insertion and removal processes. In the multi-component version, the rotary table serves to accommodate the two different mold halves.

» Silicone processing in micro dimensions
For liquid silicone processing, for example in the
production of medical components, a micro two-component material loader is available, including a blending and metering system. With this equipment, the
machine can be quickly converted from thermoplastics
to LIM injection molding.

» High-precision coining (Expert-pvT-Coining)
For the production of optical or micro-structured
parts, a high-precision coining system is available as
an optional equipment package. In this process, the
coining pressure is controlled with high dynamism via
the clamping stroke, depending on mold temperature
or cavity pressure.

» HiQ control for hot runners

With decreasing part size, the proportion of sprue in the shot volume increases, due to the nature of the system. Minimizing the proportion of sprue is given a high priority in WITTMANN BATTENFELD product development.

» WITTMANN auxiliaries in micro dimensions

The optional Wittmann 4.0 auxiliaries integration package is the basis for "Plug & Produce" technology of WITTMANN BATTENFELD injection molding machines with auxiliary units from WITTMANN.

WITTMANN auxiliaries specially developed for the MicroPower:

- Tempro plus D Micro 100/140/160
- Drymax Micro F2-15 compact + material loader
- W8VS2 Vertical SCARA
- W8VS4 Vertical SCARA

UNILOG B8

Complex matters simplified

The Unilog B8 machine control system is the WITTMANN BATTENFELD solution to facilitate the operation of complex processes for human operators. For this purpose, the integrated industrial PC has been equipped with an enlarged intuitive touch screen operator terminal. The visualization screen is the interface to the new Windows® 10 loT operating system, which offers extensive process control functions. Next to the pivotable monitor screen, a connected panel/handset is mounted on the machine's central console.



Unilog B8

Highlights

» Operating logic

with a high degree of self-explanation, similar to modern communication devices

» 2 major operating principles

- Operating/movement functions via tactile keys
- Process functions on touch screen (access via RFID, key card or key ring)

» Process visualization

via 21.5" touch screen display (full HD), pivoting laterally

» New screen functions

- Uniform layout for all WITTMANN appliances
- Recognition of gestures (wiping and zooming by finger movements)
- Container function split screen for sub-functions and programs

» Status visualization

uniform signaling system across the entire WITTMANN Group. Headline on the screen with colored status bars and pop-up menus

» Operator assistance

Extensive help library integrated

WITTMANN 4.0

Barrier-free communication



With its communication standard Wittmann 4.0, the WITTMANN group offers a uniform data transfer platform between injection molding machines and auxiliary equipment from WITTMANN. In case of an appliance change, the corresponding visualizations and settings are loaded automatically via an update function, following the principle of "Pluq & Produce".

Connection of auxiliaries via Wittmann 4.0

» WITTMANN robots with R9 control system

- Operation of robots via the machine's monitor screen
- High-speed communication between machine and robot to synchronize movements
- Important machine movements can be set via the R9 robot control system

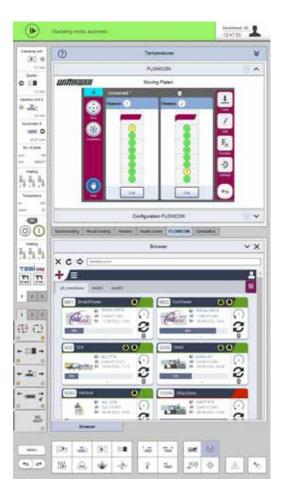
» WITTMANN Tempro plus D temperature controllers

- Setting and control of temperatures via the machine's control system possible
- All functions can be operated either on the unit or via the machine's control system

Integration in MES system

The integration of machines and complete production cells in an MES system is a prerequisite for an efficient and transparent production facility according to the Industry 4.0 concept.

Depending on customers' requirements, small and medium-sized companies as well as global players are offered a compact MES solution based on TEMI+. With the Windows® 10 IoT operating system it is also possible to have selected status information from all connected machines on the production floor shown under Smart-Monitoring on the display screen of every machine.





APPLICATION TECHNOLOGY

Outstanding competence



Micro Systems (UK) Ltd


» Clean room injection molding

When medical components or electronic parts need to be manufactured in a particle-free environment, the MicroPower concept offers excellent conditions with its easy-to-clean mold environment and an optional clean air supply system.



» Combimould

Two or more plastic materials in different colors or with different attributes can be combined into one part by upgrading the standard MicroPower with a second micro aggregate or by combining several machines into one production unit.



Reel-to-reel molding

To produce electronic parts, punched structures are fed through the clamping unit and insert-molded. The ample mold mounting space of the MicroPower offers optimal conditions for this process.



Insert molding


When individual parts such as plug contacts need to be insert-molded, an insert station on a rotary table outside the mold is available for this purpose. A high-precision SCARA handling robot and a metal parts feeding station can be integrated into the machine as additional modules.



» LIM - Liquid Injection Molding LIM designates the injection molding process for making elastic parts from 2-component liquid silicone rubber (LSR). LIM micro parts are used for optical and medical applications.



PIM (CIM/MIM) – Powder Injection Molding Powder injection molding (PIM) is a manufacturing process for series production of parts made of metallic or ceramic materials. PIM is the ideal process to make complex, functional components with stringent material requirements in large quantities.



» High-precision micro parts In addition to standard plastics processing, the MicroPower injection unit is an ideal choice for manufacturing high-precision parts from engineering plastics such as POM, PEEK or PSU.



Microstructures
The quality of the plastic melt generated gently and at a constant temperature inside the MicroPower injection unit is particularly suited for high-precision reproduction of micro structures inside the mold, from sensor structures to Fresnel lenses or copy protection holograms.

STANDARD

Base machine

Paint RAL 7047 tele grey 4

Rectangular main beam on one-piece base frame

Built-in control cabinet

Part transp. on operator side, or parallel to machine axis

Drillings for auxiliary equipment - like robot, camera, etc. - operator sided on rectangular main beam

Clamping unit

Clamping system: 5-point toggle with servo-electric direct drive

Servo-electric mold height adjustment

Clamping and opening forces for mold safety system adjustable

Mold safety program with envelope curves monitoring for optimal mold

Precise platen parallelism with low-maintenance moving platen support

Platen drillings metrical as per EUROMAP

Clamping force displayed on screen

Clamping force monitoring incl. display via screen

Servo-electric ejector

Mechanical ejector couple

Cooling hole in the mold mounting platen

Injection unit

Servo-closed loop control

Increased injection performance

Screw drive by 3-phase servo motor, screw speed continuously adjustable via screen

Barrel, screw, distributor block and injection nozzle in hot-work tool steel, injection piston TIN coated

Thermocouple failure monitor

Plug-in ceramic heater bands

Open nozzle

Quick removal for injection nozzle and cylinder

Hopper of V2A stainless steel can be shut and emptied

Linear bearings for the injection unit

Selectable barrel stand-by temperature

Decompression before and/or after metering

Physical units - bar, ccm, mm/s etc.

Screw protection

Auxiliary screw speed indication

Linear interpolation of holding pressure set values

Bar chart for barrel temperature with set value and actual value display Selectable injection pressure limitation

Changeover from injection to holding pressure depending on stroke, time and pressure

Safety gate

Maintenance-free safety gate locked by electromagnet

Safety gate with electric monitoring according to CE standard

Safety gate on the rear side

Cooling and conditioning

Watercooling with open cooling system

Feeding zone with controlled cooling system

Additional equipment

Operating instructions

User manual

Electrics

Operating voltage 230/400 V-3PH, 50 Hz

Common voltage supply for drive and heat

Separate voltage supply for drive and heat USA/CDN

USB - 1 x operating unit

1 Ethernet interface (switch cabinet)

Printer via USB connection or network

Signal lamp at the machine

Control system

Control system Unilog B8 - 21,5" multi-touch screen (full HD)

Software for operating hours counter

Closing/opening - 5 profile steps

Ejection forward/back - 3 profile steps

Injection/holding pressure - 10 profile steps

Injection parallel to clamp force build-up

Screw speed/back pressure - 6 profile steps

Parts counter with good/bad part evaluation

Purging program

Stroke zero offset settings

Start-up program

Adjustable injection pressure limitation

Switchover to holding press. MASTER/SLAVE by injection time, screw stroke/injection vol. and injection pressure

Self-teaching temperature controller

Display of temperature inside electrical cabinet

Seven-day timer

Access authorization via USB interface, password system and RFID authorization system

Freely configurable status bar

Physical, process-related units

Energy consumption monitoring for motors and heating

Automatic dimming

Logbook with filter function

User programming system (APS)

Cycle time analysis

Energy measurement displayed

Freely configurable screen pages "user page"

Notepad function

Hardcopy function

Internal data storage via USB connection or network

Online language selection

Online selection of imperial or metric units

Operator manual incl. hydr., mech. and el. schedules online

Time monitoring

Basic Quality Monitoring (1 freely configurable network connection, quality table with 1000 storage depth, events protocol (logbook) for 1000 events, actual value graphics with 5 curves, 1 envelope curves monitoring)

Injection integral supervision

Metering integral supervision

Alarm message via Email

SmartEdit - sequence editor

Clamping unit

Servo electric rotary table

Mechanical mold safety mechanism

SPI bolt pattern

Ejector platen safety device as per EUROMAP 13

Parts chute for separation of good/bad parts

Nickel plated platen in lieu of standard

Air valve, action initiated (ON) and timer (OFF)

Non-standard layout of fastening bores in clamping/nozzle platen

Turning-out device with servo motor, installed on ejector plate

Injection unit

Grooves in the feeding zone of barrel for improved feeding

High temperature heaterbands up to 450 °C

Barrel insulation

Enter block with additional connection for nitrogen supply in lieu of standard

Wear and corrosion resistant injection unit AK+

Equipment package for liquid silicone

Equipment package for PIM (MIM/CIM)

Equipment package for technical plastics (PC, PMMA, ABS)

Equipment package for bioresorbable materials

Screw in special geometry

Conversion kit injection unit reduction to size 3 in AK+

Vacuum package: vacuum pump incl. interface, vacuum valve, vacuum sensor

Material hopper in DURAN glas design, 0.6 litres in volume

Connecting flange for customer-supplied hopper drier or drying unit

Equipment packages available in lieu of standard and/or in addition $% \left(1\right) =\left(1\right) \left(1\right)$

Safety gate

Pneumatic safety gate at the operator side

Initiation of the next cycle by closing safety gate in semi-auto operation

Front side safety system for manual part removal

Pneumatic

Pneumatic maintenance unit incl. pressure regulation

Pneumatic core pullers incl. pressure regulator

Additional compressed-air controller

Cooling and conditioning

Watercooling with closed cooling system

Hosting of cooling circuits on the fixed platen of the moving platen

Integrated WITTMANN temperating units and dryer

Cooling circuits 2x additionally without shut-off valve

Granulat/dryer/feeder

Integrated WITTMANN dryer/dew point sensor

Integrated WITTMANN feeder

Robot/handling unit

W8VS2 WITTMANN Vertical SCARA Robot with 3 servo axis

W8VS4 WITTMANN Vertical SCARA Robot with 4 servo axis

Teachbox R8.2/R9

Additional valve

Additional vacuum circuit (Venturi)

Additional vacuum circuit (Venturi with blow-off function)

I/O expansion control cabinet (8I/80)

Interface for COGNEX camera

Adapter for gripper plate (EOAT) with crash sensor

Conveyor belt

Electrics

Temperature control zone for hot runner

Special voltage

Control cabinet cooler

Interface for handling equipment

Temperature control interface digital, serial 20 mA TTY protocol

CAN-Bus-interface for mold conditioner as per EUROMAP 66-2

Interface for WITTMANN dryer integrated

Interface for WITTMANN temperating units integrated

Interface for robots as per EUROMAP 67

Interface for robots as per EUROMAP 67 with add. signals for rotary table

Interface for conveyor belt and dosing unit

Interface for full integration of robot incl. Ethernet switch

Host computer interface/PDA (EUROMAP 63)

Relays contact parallel to plasticizing

Kistler module for cavity pressure dependent switchover

BNC connectors for injection process analysis

Machine fault (potential-free contact)

Part inlay monitoring via vacuum

Signal tower with acustic element

CEE socket 16 A

Protection of the socket circuits via residual-current-operating circuit breaker with 30 mA conventional tripping current

Additional emergency-stop button, mounted on the rear of the machine Interface evacuation with software (incl. vacuum valves for rotary table) Interface for freely configurable mold monitoring

Control system

Energy consumption analysis

Switch over to holding pressure by cavity or melt pressure

Switch over to holding pressure by external signal

Injection compression and venting sequences

Second injection data setting for automatic start up

HiQ Cushion - melt cushion control

HiQ Flow – injection integral control

HiQ Melt - monitoring of material quality

 $Injection\ compression\ program/Extended\ injection\ compression\ program$

Gate start special program

Special program according to customer specification

User specific limiting input value system

Program in US dimensions

RJG eDart interface

Expert Quality Monitoring (4 freely configurable network connections, quality table with 10000 storage depth, events protocol (logbook) for 10000 events, actual value graphic with 16 curves, 4 envelope curves monitoring, SPC charts, trend diagrams)

Add. screen text not according to EU (max. 2 languages in add. to German) Second injection parameter record for lower mold allocation or injection parameter change-over during start-up phase

Variotherm processing package

Additional euipment

Special paint and/or touch-up paint

Tool kit

Levelling pads

Lighting in mold space

Distance blocks 100 mm for leveling mounts

Spare parts package

Sprue-cut-off-appliance with air nozzle

Clean room box

Visual quality inspection

Ionization

8-fold parts depositing



WITTMANN BATTENFELD GmbH

Wiener Neustädter Strasse 81 2542 Kottingbrunn | Austria

Tel.: +43 2252 404-0 $in fo@wittmann\hbox{-}group.com$

www.wittmann-group.com