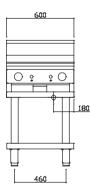
CS 600mm Griddles

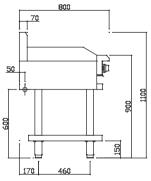
Technical Specifications for CS-6P, CS-3P3C

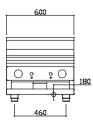


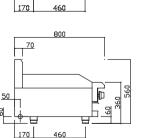
PROFESSIONAL

- 16mm thick mild steel griddle plate
- Chrome and ribbed plate finishes optional
- Hotplate and chargrill combinations
- Available freestanding or as a benchtop model
- Modular Professional series design
- 24 month 'Platinum Warranty'
- Easy to clean and service









Model Description CS-6P 600 grill CS-3P3C 300 grill, 300 bbq

Nat Gas LP Gas 36 mj/h 36 mj/h 51 mj/h 51 mj/h

Key:

- Gas

• RH and LH side shields

Benchtop mount (specify when ordering)

- Luus Industries Pty Ltd | (03) 9240 6822 | sales@luus.com.au | www.luus.com.au

Griddle/Hotplate

- 18 mj/h burners with pilot, FFD and piezo ignition
- Variable flame control valve with low flame setting
- 16mm thick mild steel griddle plate
- Top weld sealed hotplate sections
- CS-6P plate: 590mm x 540mm; 0.32m2 cooking area
- CS-3P3C plate: 290mm x 540mm; 0.16m2 cooking area
- 2mm 304 stainless steel splash guards
- Griddle oil bin 1.2mm stainless steel

Chargrill/Barbecue

- 33 mj/h burners with pilot, FFD and piezo ignition
- Variable flame control valve with low flame setting
- Two piece burner with cast-iron heat distributing hood
- Optional ceramic rocks for even heat and smokiness
- Optional cast iron ceramic rock tray
- Heavy duty cast iron 'diamond' grates 147mm x 540mm
- CS-3P3C bbg: 280mm x 520mm; 0.15m2 cooking area
- 2mm 304 stainless steel splash guards
- Chargrill undertray 0.9mm stainless steel

Overall Construction

- Heavy duty construction
- Welded 1.2mm 304 stainless steel front hob
- Front and side panels 0.9mm 304 stainless steel
- Splashback 1.2 mm 304 stainless steel
- Stainless steel legs with 55mm height adjustment range

Dimensions

- 600mm x 800mm x 1100mm H
- 600mm x 800mm x 560mm H (benchtop)
- Working height 900mm
- Weight 82kg
- Packed dimensions 640mm x 860mm x 1260mm H
- Packed weight 102kg

Connections

- Gas 3/4" BSP male
- 180mm from right, 50mm from rear, 600mm from floor
- Benchtop model gas connection: 60mm from bottom
- Supplied with gas regulator (specify Nat or LP on order)

Cleaning & Servicing

• Easy access to all parts & components from front

Options/Accessories

- Rear castors
- Joining caps
- Ribbed or chrome finish on hotplates
- Ceramic rocks (specify when ordering)

