RAIN / MAINS CHANGEOVER SYSTEM





Clean water



Domestic use

PERFORMANCE RANGE

- Flow rate up to **60 l/min** $(3.6 \text{ m}^3/\text{h})$
- Head up to 48 m

APPLICATION LIMITS

- Manometric suction lift up to 9 m (HS)
- Liquid temperature between -10 °C and +40 °C
- Ambient temperature up to +40 °C
- Max. working pressure 6 bar
- Continuous service **S1**

CONSTRUCTION AND SAFETY STANDARDS

EN 60034-1 EN 60335-1 CE IEC 60335-1 IEC 60034-1 **CEI 2-3** CEI 61-150

CERTIFICATIONS

Company with management system certified DNV ISO 9001: QUALITY





INSTALLATION AND USE

- The MHR20 Series is a fully Automatic Hydraulic Rain / Mains water changeover device designed for pressure pump supply systems in harvesting rainwater for the toilet, laundry and household applications with automatic mains backup.
- The MHR20 Valve is designed to operate with an electronic pressure controller with auto restart not requiring a float switch. This design makes the MHR20 System very simple to install.
- The MHR20 Valve comes with 3/4" outlet, which makes the system ideal for domestic applications. Certified to: WaterMark ATS 5200.477 WMK 60075 Complies with AS/NZS 3500.1 when installed by a licensed plumber. Note: Should the static mains supply be greater than 400 kPa above the supply pressure of the pump the device will not completely isolate mains water.

PATENTS - TRADE MARKS - MODELS

• European Patent n. 1 510 696

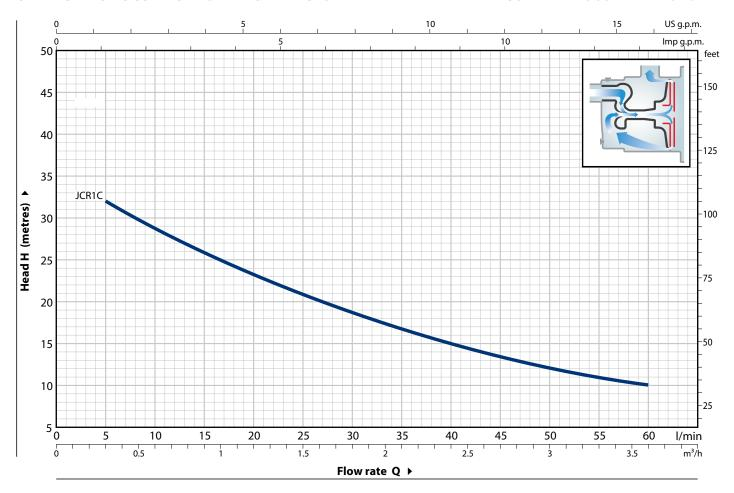
OPTIONS AVAILABLE ON REQUEST

• Other voltages or 60 Hz frequency



CHARACTERISTIC CURVES AND PERFORMANCE DATA

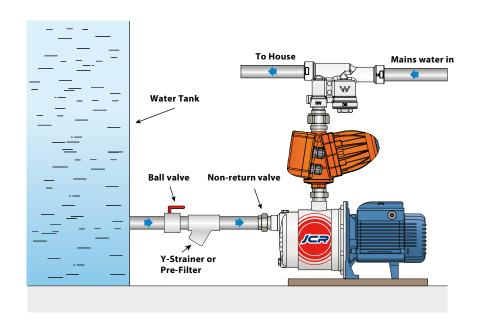
50 Hz n= 2900 min⁻¹ HS= 0 m



MODEL	POWER (P2)		m³/h	0	0.3	0.6	1.2	1.5	1.8	2.4	2.7	3.0	3.6	
Single-phase	kW	HP	•	l/min	0	5	10	20	25	30	40	45	50	60
MHR20-JC1	0.55	0.75	IE3	H metres	48	43	39	31.5	28.5	26	22	20.5	19	17

Q = Flow rate **H** = Total manometric head **HS** = Suction height

STANDARD INSTALLATION

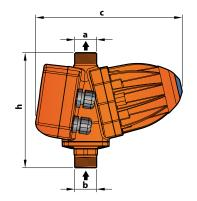


Tolerance of characteristic curves in compliance with EN ISO 9906 Grade 3B.

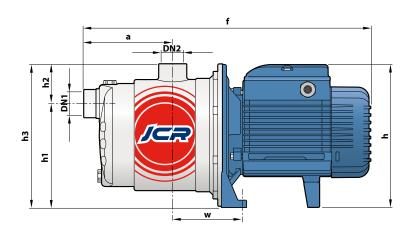
[▲] Three-phase motor efficiency class (IEC 60034-30-1)

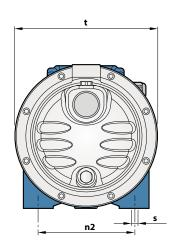


DIMENSIONS AND WEIGHT









MODEL	РО	RTS	DIMENSIONS mm							kg				
Single-phase	DN1	DN2	a	f	h	h1	h2	h3	t	n2	w	S	1~	3~
JCRm 1A	1"	1"	113	367	183	132	51	183	182	120	87	9	7.6	6.9

MODEL	PO	RTS	DIM	kg		
Single-phase	а	b	c	d	h	
EASYPRESS	1"	1"	221	175	174	1.63

ABSORPTION

MODEL	VOLTAGE								
Single-phase	230 V	240 V	110 V						
JCRm 1A	3.6 A	3.3 A	7.3 A						