HTC18



CATEGOR'

TOPAZ CAFÉ RANGI

RANGE

Topaz Cake Display

LINIT

RFFRIGFRATOR

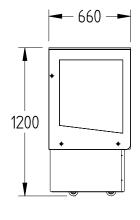
TYPF

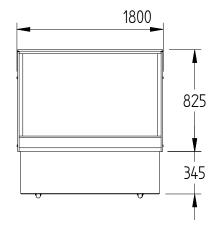
CELE CONTAINED

SHELVES

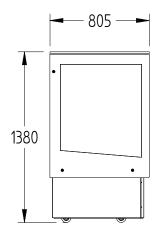
3

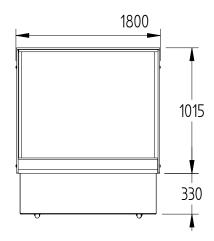












SPECIFICATIONS	
DIMENSIONS - W X D X H (ON CASTORS) MM	1800 W x 660 D x 1200 H
TEMPERATURE	1°C / 4°C
WEIGHT UNPACKED (KG)	320
DOOR TYPE	Standard: SL (Sliding Rear Doors)
FINISH	SS (Stainless Steel exterior)
SHELVES (INCLUDING BASE)	3
ELECTRICAL	
POWER SUPPLY	10 amp
HTC MODELS RUNNING AMPS	4.6
GAS TYPE	
REFRIGERANT FRIDGE MODELS	R404a

^{***} For **OPTIONS** refer to the current Williams Price Guide