


# Goulds 3311

High-Pressure Multi-Stage Pumps





# Goulds Model 3311 is a radial split, segmented ring multistage pump... a proven state-of-the-art design for the most demanding high procesure services. The modular design and parts

pressure services. The modular design and parts interchangeability reduce maintenance and inventory costs. Compact size and flexible nozzle positions reduce space and piping costs. High reliability, optimum efficiency, and simplified maintenance combined with low initial cost and low operating costs make the 3311 a true world class pump.

Discharge Flange Orientation



#### **Available Suction Flange Orientations**









#### **Goulds Model 3311**

# Multistage Pumps Designed for a Wide Range of High Pressure Services

- Capacities to 1100 GPM (250 m<sup>3</sup>/hr)
- Heads to 5250 feet (1600 m)
- Temperatures to 356° F (180°C)
- Pressures to 2320 psig (160 bar)

### **Design Features**

**High Efficiency Performance** is achieved by utilizing multiple hydraulics for each pump size. Reduce running costs by operating in the best efficiency range.

**Modular Design** permits option flexibility, reduces lead-times, and maximizes interchangeability. Spare parts inventory is reduced.

**Ease of Maintenance** is assured as roller bearings, mechanical seal, and balance device can be serviced without disturbing piping or driver.

**Balance Drum/Disc Combination** balances axial thrust over the full range of performance.

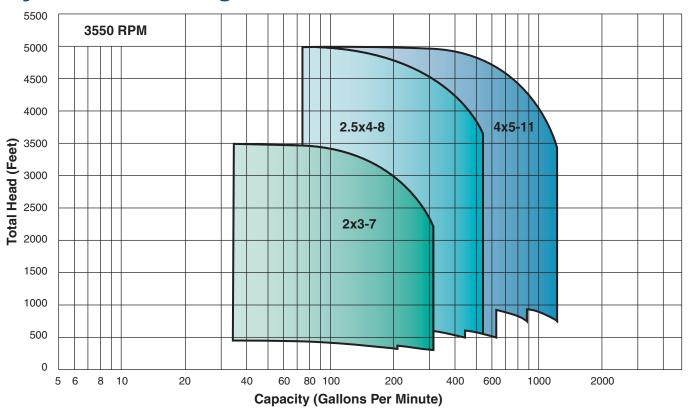
**Rotating Element** is dynamically balanced after individual balancing of the impellers. First critical speed is always above maximum operating speed.

**Multiple Nozzle Orientations** to fit your piping configurations.

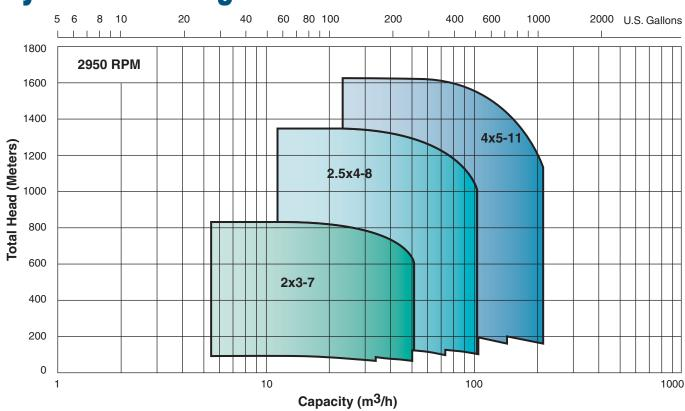
#### **Services**

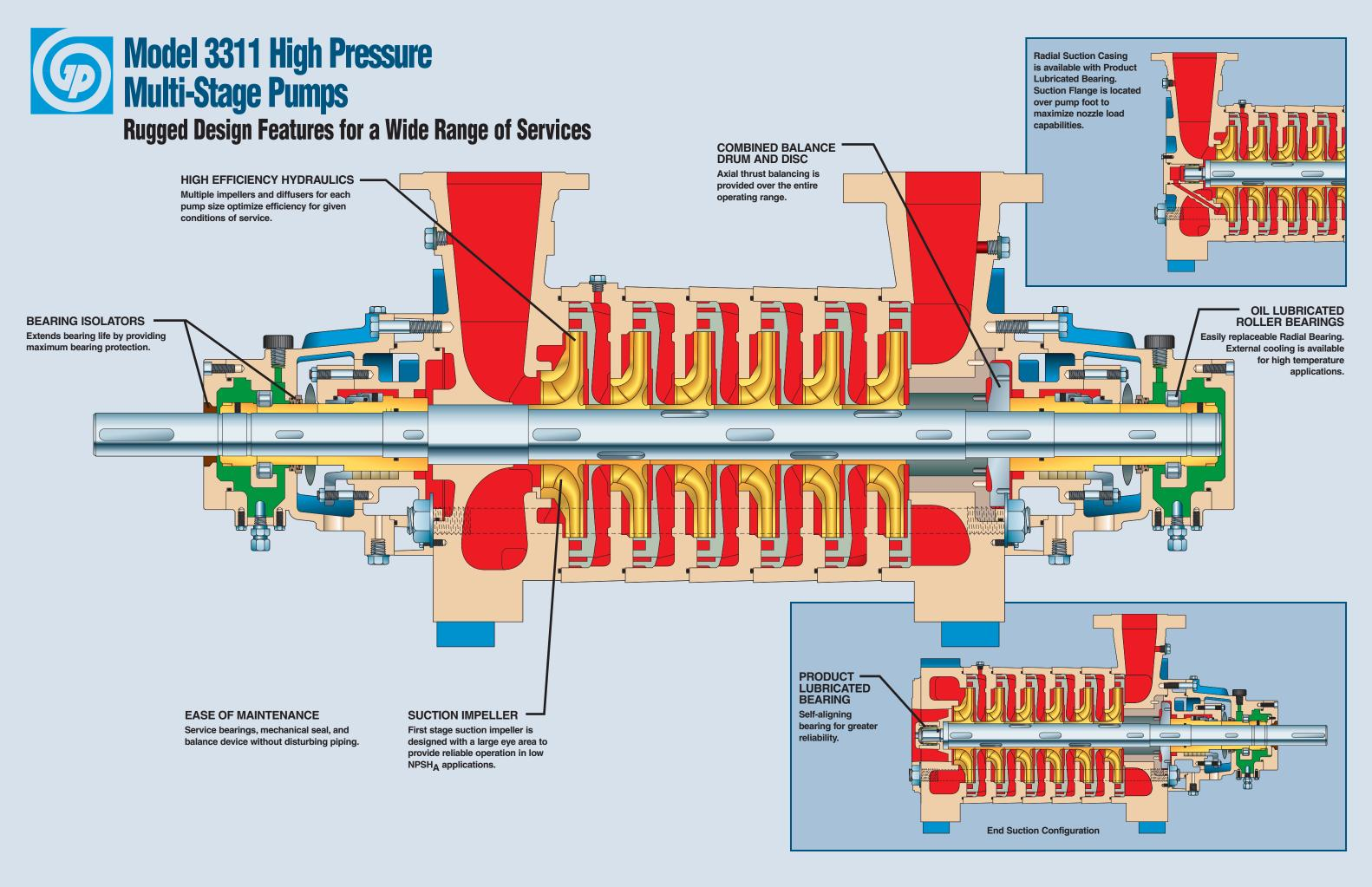
Cogeneration
Boiler Feed
Shower
Pressure Boosting
High Pressure Cleaning
Mine De-watering

# **Hydraulic Coverage 60 Hz**




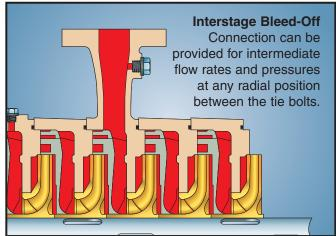
# **Hydraulic Coverage 50 Hz**

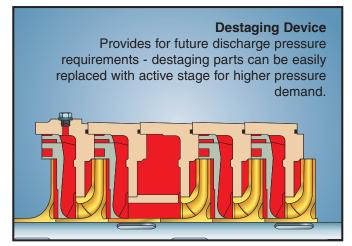


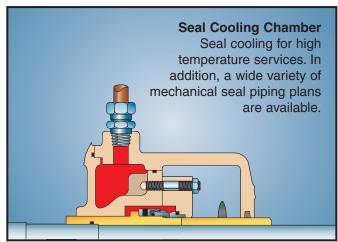


## **Other Features/Application Flexibility**





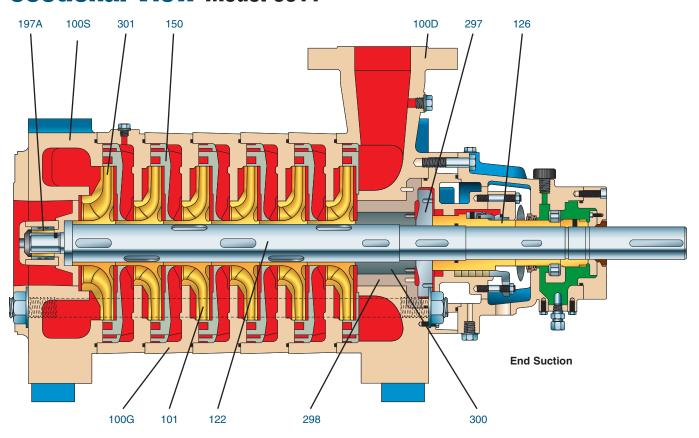


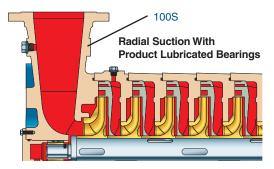


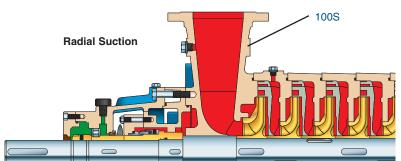
Construction Details										
			English		Metric					
	Pump Size ▶	2x3-7	2.5x4-8	4x5-11	2x3-7	2.5x4-8	4x5-11			
5	Wt 3 Stage Pump - Lbs, kg	401	774	1069	182	351	485			
sin	Wt Ea. Add'l Stage - Lbs, kg	13	24	42	6	11	19			
Sa	Min. Wall Thickness - in, mm	0.49	0.49	0.59	12.5	12.5	15			
d d	Max. Allowable Suction Pressure		232 psi		16 bar					
Pump/Casing	Max. Allowable Temperature		356° F		180° C					
	Max. Allowable Working Pressure		2320 psi		160 bar					
×	Stuffing Box Bore - in, mm	2.83	3.94	5.12	72	100	130			
Вох	Stuffing Box Depth - in, mm	1.81	2.17	2.68	46	55	68			
ng	Packing Size - in, mm	0.39	0.39	0.49	10	10	12.5			
Stuffing	Packing ID/OD - in, mm	2.05/2.83	3.15/3.94	4.13/5.12	52/72	80/100	105/130			
St	No. of Packing Rings Ea. Stuffing Box	4	5	5	4	5	5			
	Dia. Of Shaft Sleeve (pkg) - in, mm	1.77	2.76	3.74	45	70	95			
2	Dia. Of Shaft at Impeller - in, mm	1.42	1.89	2.60	36	48	66			
ı <u>.</u>	Dia. Of Shaft at Sleeve - in, mm	1.18	1.65	2.32	30	42	59			
ear	Dia. Of Shaft at Bearings - in, mm	1.77	2.17	2.95	45	55	75			
Ä	Dia. Of Shaft at Coupling - in, mm	1.10	1.50	2.20	28	38	56			
Shaft/Bearings	Max. (BHP, kW) per 100 RPM	5.36	20.12	44.25	4	15	33			
ठ	Bearing - Inboard	NU 1009	NU 1011	NU 1015	NU 1009	NU 1011	NU 1015			
	Bearing - Outboard*	NU 1009	NU 1011	NU 1015	NU 1009	NU 1011	NU 1015			

<sup>\*</sup> Pumps with product lubricated bearing utilize a Silicon Carbide bearing

# **Sectional View Model 3311**

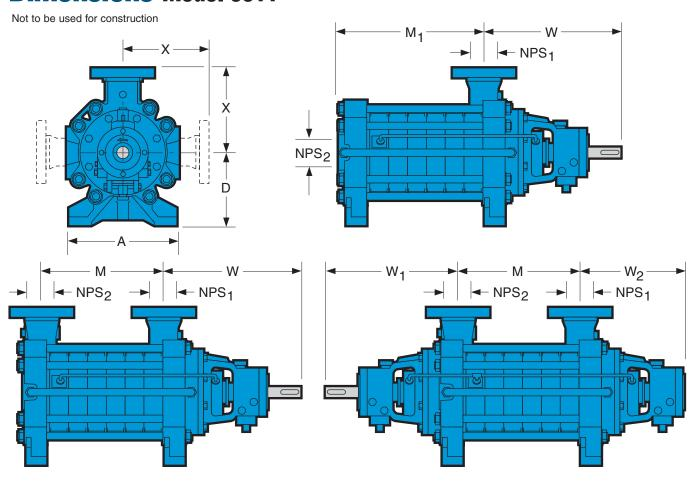






Parts List and Materials of Construction									
		DINS	tandard	ASTM Equivalent					
Part No.	Part Name	Chrome Steel/ Cast Iron	All Chrome	Chrome Steel/ Cast Iron	All Chrome				
100D	Casing, Discharge	G-X8CrNi 13	G-X8CrNi 13	A743 CA-15	A743 CA-15				
100G	Casing, Stage	G-X8CrNi 13	G-X8CrNi 13	A743 CA-15	A743 CA-15				
100S	Casing, Suction	G-X8CrNi 13	G-X8CrNi 13	A743 CA-15	A743 CA-15				
101	Impeller	GG-25	B-X2CrNiMo 18 10	A48 Cl. 40B	A351 CF-3MN				
301	Suction Impeller	B-X2CrNiMo 18 10	B-X2CrNiMo 18 10	A351 CF-3MN	A351 CF-3MN				
122	Shaft	X4CrNi 13 4	X4CrNi 13 4	A473 410	A473 410				
150	Diffuser	GG-25	B-X2CrNiMo 18 10	A48 Cl. 40B	A351 CF-3MN				
126	Shaft Sleeve	X35CrMo17	X35CrMo17	17% Chr	17% Chr				
197A	Product Lube Sleeve Bearing	Silicon Carbide	Silicon Carbide	Silicon Carbide	Silicon Carbide				
297	Balance Disc	X46Cr13	X46Cr13	13% Chr	13% Chr				
298	Balance Counter Disc	G-X170Cr18	G-X170Cr18	18% Chr	18% Chr				
300	Balance Drum	X20Cr13	X20Cr13	A276 Gr. 420	A276 Gr.420				

# **Dimensions** Model 3311



	Dimensions - English (Inches)											
Pump Size	NPS <sub>2</sub> End Suction	NPS <sub>2</sub> Radial Suction	NPS <sub>1</sub>	X	D	Α	W	W <sub>1</sub>	W <sub>2</sub>	M 3-Stage	M <sub>1</sub> 3-Stage	Each Add'l Stage M & M <sub>1</sub>
2x3-7	4	3	2	9.65	7.28	13.19	17.13	17.52	13.07	8.27	9.06	2.17
2.5x4-8	5	4	2.5	11.81	10.04	14.96	19.37	19.21	14.72	10.63	12.99	2.76
4x5-11	6	5	4	13.58	11.02	14.96	21.26	20.71	15.20	13.39	15.75	3.35



Visit our website at www.gouldspumps.com