Free Standing Hand Operated Deluge Shower & Platform Operated Eye Wash

Enware's emergency safety showers assist in the rapid flushing of contaminants from the body with a deluge of flushing fluid and eye wash units help to flush contaminants and irritants from eyes and facial area.

EP1020

Designed and manufactured in Australia. Stainless steel construction provides superior durability and reliability.

FEATURES

- Independently tested for compliance to ANSI Z358.1 and AS4775
- Freestanding for stand-alone operation
- Stainless steel pipe work & stay-open ball valve
- Stainless steel 200mm (8") shower head assembly
- Stainless steel impeller with drenching spray pattern
- Stainless steel pull rod activated shower
- Balanced simultaneous operation

- Self-draining design reduces Legionella risk, particularly in tepid water applications
- Eye wash features "Vertech™ Technology" where dedicated eye wash streams deliver optimum coverage
- Zero velocity apex point provides more comfort and control for effective cleansing of eyes
- High visibility yellow powder coated push handle and foot pedal
- Anti-freeze valve for cold weather climates to help prevent water freezing
- Pressure relief valve
- NPT Flange connectors
- Custom manufacturing & design
- Signage compliant to AS1319



ADDITIONAL OPTIONS • Audio √isual alarms for a

- Audio/Visual alarms for alerts
- Flow pressure & proximity switches to activate alarms and lights
- Proximity switches an alternative to flow switches
- Thermal relief valve removes built-up hot water
- Insulation of pipe work to moderate water temperature build up



Product Codes

EP1020

Free Standing Hand Operated Deluge Shower & Platform Operated Eye Wash Standard Brushed Stainless Steel Finish

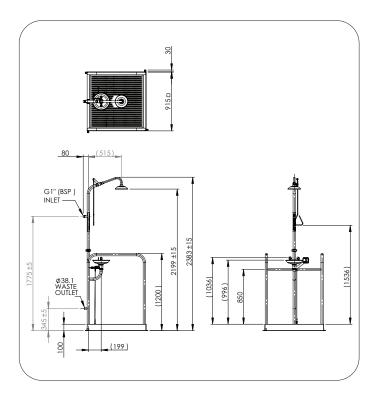
Technical Information

Inlet Connection	25 mm (1") BSP	
Water Supply Line Size	Must be hydraulically sized to meet requirements.	
Minimum Performance Requirements	210 kPa Caution should be taken when pressure exceeds 550 kPa (80 psi)	
Minimum Flow Requirements	Shower: 76 lpm (20 US gpm)	
	Eyewash: 17 lpm (4.5 US gpm)	
Waste Water Outlet Size	38 mm (1 ½") OD	

Installation of emergency showers, eye and eye/face wash equipment shall be in accordance with AS/NZS4775-2007 or ANSI Standard Z358.1 - whichever is applicable to the installation. Enware Australia advises:

1. Due to ongoing Research and Development, specifications may change without notice.

2. Component specifications may change on some export models



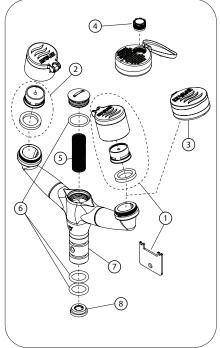
Version: Dec 21

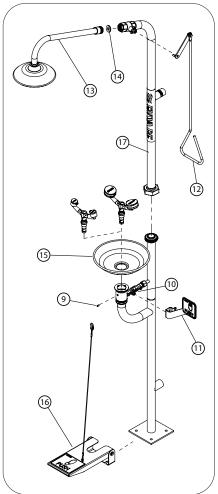
Call 1300 369 273 www.enware.com.au

Ph: 02 8536 4000 info@enware.com.au



ECE Range Spare Parts





	DESCRIPTION	ORDER CODE	
1	Eye wash dust cover with aerator (1 pair) and key	ESPE016	
2	Aerator and washer (1 each) for eye wash	ESPE015	9
3	Eye/face wash outlet (each) incl. aerator	ESPE012	
4	Aerator to suit eye/ face wash (each) - (Cache TJ 7.5 Lpm)	ESPE013	9
	Aerator key to suit eye/face wash	ESPE014	8
5	Mesh filter (40 mesh)	ESPE811	
6	O-rings for eye wash & eye/face wash tee piece (2x spigot, 1x strainer cap O-rings)	ESPE812	
7	Eye wash & eye/ face wash frame only incl. grub screw, mesh filter, O-rings *	ESPE815	
7	Eye wash & eye/face wash frame only - Retrofit model to replace old type *	ESPE002 RETRO	
8	Flow control insert for eye wash (brown 17 L/min)	ESPE003	
8	Flow control insert for eye/face wash (red 26.5 L/min)	ESPE004	
9	Grub screw for eye wash & eye/face wash frame	ESPE814	

		DESCRIPTION	ORDER CODE	
	10	Ball valve for eye wash & eye/face wash *	ESP005	
	11)	Push handle to suit eye wash & eye/face wash	ESPE010	
	12	Pull handle to activate shower	ESPE009	
	13	Shower arm and rose incl. flow control orifice disc *	ESPE005	
	14)	Flow control orifice disc for shower rose	ESP042	
	15)	Bowl only * (not suitable for ENBE models)	ESPE008	
	16)	Foot operation conversion kit for eye wash & eye/face wash	ESPE001	
)		Inspection tag	ESS521	
)		Eye wash tester gauge	EST101	
		Shower tester anti-static	EST100	
	17)	Shower frame top section with ball valve *	ESPE006	

* Powder coat options available

Version: Dec 21



9 Endeavour Rd Caringbah NSW 2229 Australia Ph: 02 8536 4000 info@enware.com.au

