

CHART WORKSTATIONS

500 SERIES / 700 SERIES / 1000 SERIES

CHART WORKSTATIONS

500 SERIES / 700 SERIES / 1000 SERIES







Chart Workstations. Making easy work of patient notes.

Our Chart Workstations come in various guises but all offer the same flexibility, build quality and custom paint colours as our other ranges.

Freeway Medical have worked hard to custom-design features that work hard in hospitals and are now offering the opportunity to make paperless patient notes a reality with a brand new go-anywhere mobile power and IT upgrade.

Further customisation is possible, such as optional hookover accessories, digital security and divider shelves, meaning your workstation works for you.

Explore our Chart Workstation range >

What is included on the base models?

FREEWAY Medical

500 SERIES



700 SERIES



CHART WORKSTATION
1000 SERIES

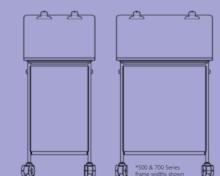


Your desired Chart Workstation is simply a few steps away, customised at no extra cost to you: choose your ideal width, choose your drawer front or frame colour and then choose your preferred tray or basket combination (where applicable).

If you would like to upgrade components or add optional extras, there are plenty to choose from including the brand new integrated IT and mobile power solutions.

I. CHOOSE YOUR IDEAL WIDTH

(3 widths available)



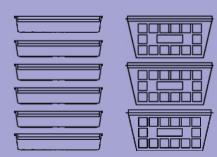
I. CHOOSE YOUR IDEAL COLOUR

(9 options available)



2. CHOOSE YOUR STORAGE TRAYS

(or drawer depths where applicable)



4. CHOOSE YOUR UPGRADES (optional IT integration - see pages 291/297/303/305/307)

274 CHART WORKSTATIONS FREEWAYMEDICAL.CO.UK 275



WHY BUY FREEWAY? BECAUSE ALL



Custom Colour Choice

Every Chart Workstation can be colour customised. Choose from one of 8 available colours for the frame or drawer-fronts to liven up your product.



Adjustable Viewing Angles


All chart boards can be height adjusted so you can obtain the perfect viewing angle for each individual using the cart. They can also be laid flat if necessary.



Slide-Off Chart Board

Standard on all our double width Chart Workstations and an optional extra on the narrower models, the slide-off chart board offers flexibility in use.

THESE FEATURES ARE STANDARD!



Built-In Accessory Rails

Simple accessories give the cart endless upgrade options via our range of hookover accessories, enhancing the Chart Workstations' uses.



Every Purpose Cart

From a simple, stand-alone chart board, to one with drawers, IT options and baskets, we have multiple options for you to choose from.



Amazing Upgrades

From secure mains-powered pods, to fully mobile all-in-one screen and PC solutions, the future of paperless patient notes is already here.

276 CHART WORKSTATIONS FREEWAYMEDICAL.CO.UK 277





CHASSIS COLOURS (included in price)



PRODUCT CODE

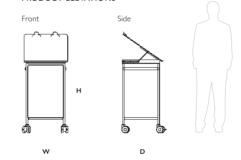
FW3410-6 Chart Workstation 500 Series

Have the option of taking some weight off your feet with a Chart Workstation you can slot a stool under, whilst making full use of the space provided.

DIMENSIONS*

Height = 960mm Width = 600mm Depth = 550mm

PRODUCT ELEVATIONS



ADJUSTABLE CHART BOARD (as standard)



STORAGE **TRAY** INCLUDED *Measurements are inclusive of the chart board in a flat position.

OPTIONAL SLIDE-ON/OFF CHART BOARD



HOOK-OVER ACCESSORIES (optional)



PRODUCT CODE

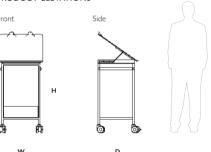
FW3410B-6 Chart Workstation 500 Series (with tray)

Having a lower storage tray gives you the option to transport equipment or folders – check out the optional divider tray to organise more effectively.

DIMENSIONS*

Height = 960mm Width = 600mm Depth = 550mm

PRODUCT ELEVATIONS



OPTIONAL DIVIDER TRAY (open tray is included)



Upgrade to this divider tray to give segregated storage capacity for folders and binders.





DRAWER COLOURS (included in price)



PRODUCT CODE

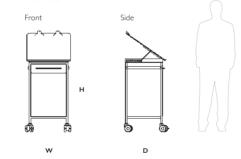
FW3420-6 Chart Workstation 500 Series (I-drawer)

All our Chart Workstations come with fully adjustable chart board viewing angles so you can accommodate all individuals using the cart.

DIMENSIONS*

Height = 960mm Width = 600mm Depth = 550mm

PRODUCT ELEVATIONS



OPTIONAL SLIDE-ON/OFF CHART BOARD





DIGITAL LOCK OPTION (for drawers)

Keyless everyday operation with master key for maintenance or forgotten codes.

HOOK-OVER ACCESSORIES (optional)



PRODUCT CODE

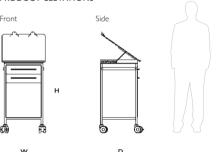
FW3430-6 Chart Workstation 500 Series (2-drawer)

All Chart Workstations feature built-in accessory rails to transform your workstation with a multitude of hook-over accessories tailored to your requirements.

DIMENSIONS*

Height = 960mm Width = 600mm Depth = 550mm

PRODUCT ELEVATIONS



OPTIONAL DIVIDER TRAY (open tray is included)



Upgrade to this divider tray to give segregated storage capacity for folders and binders.

DOOR 270°





FRAME COLOURS (included in price)



PRODUCT CODE

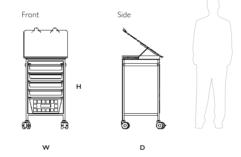
FW3400-6 Chart Workstation Vari-Cart 500 Series

The Vari-Cart Chart Workstation is the perfect mix of acrylic trays and metal baskets for storing and transporting equipment required for the ward rounds.

DIMENSIONS*

Height = 960mm Width = 600mm Depth = 550mm

PRODUCT ELEVATIONS



OPTIONAL SLIDE-ON/OFF CHART BOARD





*Measurements are inclusive of the chart board in a flat position

FRAME COLOURS (included in price)



PRODUCT CODE

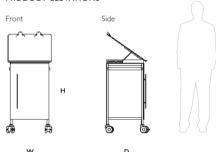
FW3400-6 ECD Chart Workstation 500 Series Vari-Cart Clear Door

The Vari-Cart Chart Workstation Clear Door model with a gives you the best of all worlds, trays and a sealed workstation all in one manoeuvrable unit.

DIMENSIONS*

Height = 960mm Width = 600mm Depth = 550mm

PRODUCT ELEVATIONS



DIGITAL LOCK OPTION (for drawers)

Keyless everyday operation with master key for maintenance or forgotten codes.



282 CHART WORKSTATIONS CALL US NOW FOR MORE INFO ON 01635 866717 OR EMAIL SALES@FREEWAYMEDICAL.CO.UK FREEWAYMEDICAL.CO.UK 283

inclusive of the chart

board in a flat position.





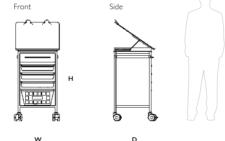
DRAWER COLOURS (included in price)

FW3425-6 Chart Workstation 1-drawer 500 Series

you the best of all worlds, with a single drawer, trays and workstation all in one manoeuvrable unit.

Height = 960mm Width = 600mm Depth = 550mm

PRODUCT ELEVATIONS



OPTIONAL SLIDE-ON/OFF CHART BOARD



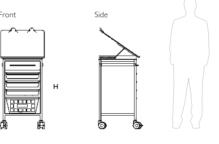


PRODUCT CODE

Vari-Cart Hybrid

The Vari-Cart Hybrid model with a Chart Workstation gives

DIMENSIONS*



DRAWER COLOURS (included in price)



PRODUCT CODE

FW3435-6 Chart Workstation 2-drawer 500 Series Vari-Cart Hybrid

The Vari-Cart Hybrid model with a Chart Workstation gives you the best of all worlds, with drawers, trays and workstation all in one manoeuvrable unit.

DIMENSIONS*

Height = 960mm Width = 600mm Depth = 550mm

PRODUCT ELEVATIONS



DIGITAL LOCK OPTION (for drawers)

Keyless everyday operation with master key for maintenance or forgotten codes.



CHART WORKSTATIONS - 500 SERIES / 5-DRAWER



DRAWER COLOURS (included in price)



PRODUCT CODE

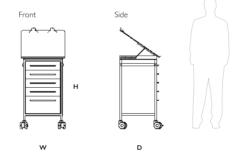
FW3450-6 Chart Workstation 500 Series (5-drawer)

Customise the colour of your drawers from a selection of 8 colours: a cool blue, a roaring red or perhaps even a combination for colour-coded organisation.

DIMENSIONS*

Height = 960mm Width = 600mm Depth = 550mm

PRODUCT ELEVATIONS



OPTIONAL SLIDE-ON/OFF CHART BOARD



CHART WORKSTATIONS - INTEGRATED IT POD OPTIONS





Need an integrated IT solution for your Chart Workstation?

We offer 3 versions of our popular IT Pod. A 240V plug-in model and 2 different mobile power options.

See pages 30-33 for detailed information.



Our 240V plug-in Pod. See pages 30-33

RECHARGEABLE MOBILEAC Constant mobile power via rechargeable battery pods. See pages 30-33

RECHARGEABLE MOBILE DC

All-in-one PC monitor and mobile power supply!

See pages 30-33

CALL US NOW FOR MORE INFO ON 01635 866717 OR EMAIL SALES@FREEWAYMEDICAL.CO.UK 286 CHART WORKSTATIONS



CHASSIS COLOURS (included in price)

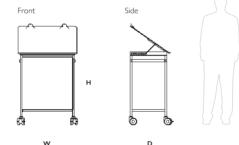
board in a flat position. Stool shown for illustrational purposes.

Choose to sit or choose to stand with the Open Stool Space Chart Workstation which has a fully adjustable chart

DIMENSIONS*

Height = 960mm* Width = 800mm Depth = 600mm

PRODUCT ELEVATIONS



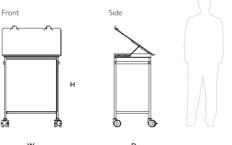
ADJUSTABLE CHART BOARD (as standard)



PRODUCT CODE

FW1000 Chart Workstation 700 Series (with stool space)

board, adaptable to the position you choose.





STORAGE **TRAY** INCLUDED

> inclusive of the chart board in a flat position.

PRODUCT CODE

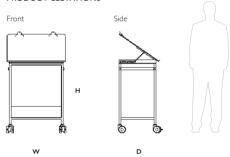
FW1000B Chart Workstation 700 Series (with tray)

Try customising your Chart Workstation – explore your options such as chassis colour choice, having a slide on/off chart board and amazing IT upgrades.

DIMENSIONS*

Height = 960mm* Width = 800mm Depth = 600mm

PRODUCT ELEVATIONS



OPTIONAL DIVIDER TRAY (open tray is included)







PRODUCT CODE

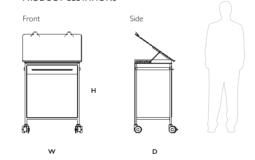
FWIII2 Chart Workstation700 Series (I-drawer)

On this Chart Workstation model, add the keyless digital lock to your drawer with programmable codes for extra security when transporting the unit around wards.

DIMENSIONS*

Height = 960mm* Width = 800mm Depth = 600mm

PRODUCT ELEVATIONS



DRAWER COLOURS (included in price)



OPTIONAL SLIDE-ON/OFF CHART BOARD





DIGITAL LOCK OPTION (for drawers)

Keyless everyday operation with master key for maintenance or forgotten codes. (p.18)

HOOK-OVER ACCESSORIES (optional)



PRODUCT CODE

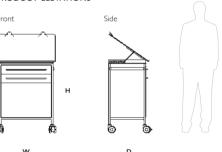
FW1114 Chart Workstation 700 Series (2-drawer)

Colour coding units with colours of wards is an efficient and clever way to ensure ward equipment and units do not go astray and get back to their correct homes.

DIMENSIONS*

Height = 960mm* Width = 800mm Depth = 600mm

PRODUCT ELEVATIONS



OPTIONAL DIVIDER TRAY (open tray is included)



Upgrade to this divider tray to give segregated storage capacity for folders and binders.

FREEWAYMEDICAL.CO.UK 291

CHART WORKSTATIONS - 700 SERIES / 5-DRAWER



DRAWER COLOURS (included in price)



PRODUCT CODE

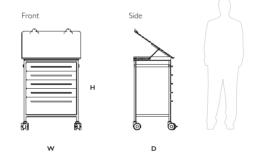
FWIII9 Chart Workstation 700 Series (5-drawer)

The 5 drawer Chart Workstation is easily manoeuvred around hospital wards and is a useful, practical addition offering storage and space to work.

DIMENSIONS*

Height = 960mm* Width = 800mm Depth = 600mm

PRODUCT ELEVATIONS



OPTIONAL SLIDE-ON/OFF CHART BOARD



CHART WORKSTATIONS - INTEGRATED IT POD OPTIONS





Need an integrated IT solution for your Chart Workstation?

We offer 3 versions of our popular IT Pod. A 240V plug-in model and 2 different mobile power options.

See pages 30-33 for detailed information.



Our 240V plug-in Pod. See pages 30-33 RECHARGEABLE MOBILE AC POWER

Constant mobile power via rechargeable battery pods.
See pages 30-33

RECHARGEABLE MOBILE DC POWER

All-in-one PC monitor and mobile power supply!

See pages 30-33





FRAME COLOURS (included in price)



PRODUCT CODE

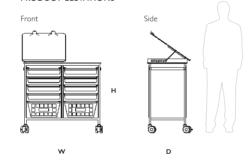
FW3600-6 Chart Workstation Vari-Cart 1000 Series (mixed storage)

A slide-off chart board, which comes as standard on the 1000 series, offers the user flexibility where the cart can be repurposed by simply removing the chart board.

DIMENSIONS*

Height = 960mm Width = 1020mm Depth = 550mm

PRODUCT ELEVATIONS



STANDARD SLIDE-ON/OFF CHART BOARD



DOOR 270° *Measurements are inclusive of the chart board in a flat position.

FRAME COLOURS (included in price)



PRODUCT CODE

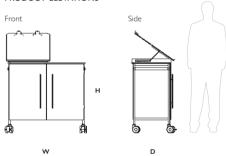
FW3600-6 ECD Chart Workstation Vari-Cart 1000 Series Clear Door (mixed storage)

As per the 3600 model opposite, this cart offers the same mixed storage and slide-off chart board, but with an enclosed rear panel and clear acrylic doors.

DIMENSIONS*

Height = 960mm Width = 1020mm Depth = 550mm

PRODUCT ELEVATIONS



KEYLESS DIGITAL LOCK OPTION (for drawers)

Keyless everyday operation with master key for maintenance or forgotten codes.



294 CHART WORKSTATIONS CALL US NOW FOR MORE INFO ON 01635 866717 OR EMAIL SALES@FREEWAYMEDICAL.CO.UK FREEWAYMEDICAL.CO.UK 295





FRAME COLOURS (included in price)



PRODUCT CODE

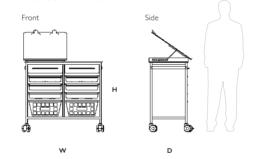
FW3625-6 Chart Workstation 1000 Series Vari-Cart Hybrid (2-drawer)

The Vari-Cart Hybrid Chart Workstation offers a useful combination of 2 solid metal drawers which can be secured with a lock, acrylic trays and metal baskets.

DIMENSIONS*

Height = 960mm Width = 1020mm Depth = 550mm

PRODUCT ELEVATIONS



STANDARD SLIDE-ON/OFF CHART BOARD





DRAWER COLOURS (included in price)



PRODUCT CODE

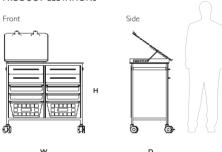
FW3635-6 Chart Workstation 1000 Series Vari-Cart Hybrid (4-drawer)

The Vari-Cart Hybrid Chart Workstation offers a useful combination of 4 solid metal drawers which can be secured with a lock, acrylic trays and metal baskets.

DIMENSIONS*

Height = 960mm Width = 1020mm Depth = 550mm

PRODUCT ELEVATIONS



KEYLESS DIGITAL LOCK OPTION (for drawers)

Keyless everyday operation with master key for maintenance or forgotten codes.



296 CHART WORKSTATIONS CALL US NOW FOR MORE INFO ON 01635 866717 OR EMAIL SALES@FREEWAYMEDICAL.CO.UK FREEWAYMEDICAL.CO.UK 297

CHART WORKSTATIONS - 1000 SERIES / 5-DRAWER / OPEN STOOL SPACE



DRAWER COLOURS (included in price)



PRODUCT CODE

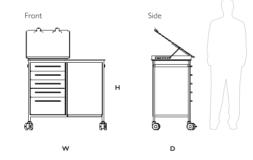
FW3610-6 Chart Workstation 1000 Series with stool space (5-drawer)

Make this Open Stool Space Chart Workstation complement its ward by customising the drawers from a selection of 8 colours or a combination of them all!

DIMENSIONS*

Height = 960mm Width = 1020mm Depth = 550mm

PRODUCT ELEVATIONS



STANDARD SLIDE-ON/OFF CHART BOARD



CHART WORKSTATIONS - INTEGRATED IT POD OPTIONS





Need an integrated IT solution for your Chart Workstation?

We offer 3 versions of our popular IT Pod. A 240V plug-in model and 2 different mobile power options.

See pages 30-33 for detailed information.



Our 240V plug-in Pod. See pages 30-33

RECHARGEABLE MOBILEAC

Constant mobile power via rechargeable battery pods. See pages 30-33

MOBILE DC

All-in-one PC monitor and mobile power supply!

See pages 30-33

CALL US NOW FOR MORE INFO ON 01635 866717 OR EMAIL SALES@FREEWAYMEDICAL.CO.UK 298 CHART WORKSTATIONS

inclusive of the chart

Stool shown for

CHART WORKSTATIONS - 1000 SERIES / 5-DRAWER / CUPBOARD



DRAWER COLOURS (included in price)



PRODUCT CODE

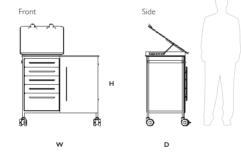
FW3630-6 Chart Workstation 1000 Series with cupboard (5-drawer)

Hospital rounds can require many different types of equipment of all different sizes, which is why our 5 drawer and cupboard combination caters for all possibilities.

DIMENSIONS*

Height = 960mm Width = 1020mm Depth = 550mm

PRODUCT ELEVATIONS



STANDARD SLIDE-ON/OFF CHART BOARD



CHART WORKSTATIONS - INTEGRATED IT POD OPTIONS





Need an integrated IT solution for your Chart Workstation?

We offer 3 versions of our popular IT Pod. A 240V plug-in model and 2 different mobile power options.

See pages 30-33 for detailed information.



Our 240V plug-in Pod. See pages 30-33

RECHARGEABLE MOBILEAC

Constant mobile power via rechargeable battery pods. See pages 30-33

MOBILE DC

All-in-one PC monitor and mobile power supply!

See pages 30-33

CHART WORKSTATIONS - 1000 SERIES / 2 X 5-DRAWER



DRAWER COLOURS (included in price)



PRODUCT CODE

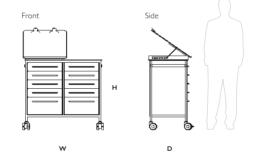
FW3640-6 Chart Workstation 1000 Series (2 x 5-drawer)

With drawer numbers in the double digits, you certainly will not lack space on this Chart Workstation unit that is responsive in movement and secure when brakes are on.

DIMENSIONS*

Height = 960mm Width = 1020mm Depth = 550mm

PRODUCT ELEVATIONS



STANDARD SLIDE-ON/OFF CHART BOARD



CHART WORKSTATIONS - INTEGRATED IT POD OPTIONS





Need an integrated IT solution for your Chart Workstation?

We offer 3 versions of our popular IT Pod. A 240V plug-in model and 2 different mobile power options.

See pages 30-33 for detailed information.



Our 240V plug-in Pod. See pages 30-33

RECHARGEABLE MOBILEAC

Constant mobile power via rechargeable battery pods. See pages 30-33

MOBILE DC

All-in-one PC monitor and mobile power supply!

See pages 30-33



THE FIXED CHART BOARD

Most of our standard chart workstations feature the fixed chart board. They feature an adjustable working angle, but are permanently attached to the cart.



THE SLIDE-OFF CHART BOARD

Available as an optional extra on all 500 and 700 Series Chart Workstations. They feature an adjustable working angle as per the fixed chart.



STAND TO VIEW PATIENT NOTES

In this example, by sliding the chart board to the left, the sit-at desk space can be utilised making writing or inputting data to a digital device easier and more ergonomic.



By simply sliding the chart board to the opposite side of the cart, you can now sit to read through the more lengthy copies of patient notes and charts.







PRODUCT CODE

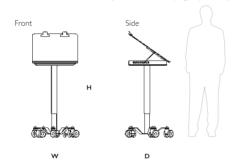
FW850 Height Adjustable Chart Workstation

With drawer numbers in the double digits, you certainly will not lack space on this Chart Workstation unit that is responsive in movement and secure when brakes are on.

DIMENSIONS

Height = 710-1100mm* Width = 560 mm Depth = 580 mm

PRODUCT ELEVATIONS (chart board in upright position)



ADJUSTABLE CHART BOARD (as standard)





OPTIONAL BASE COLOURS (included in price)



EASY UP. EASY DOWN.

An assisted gas powered column makes adjusting the height of the workstation effortless.



ANTI-TOPPLE. ULTRA-LOW CENTRE OF GRAVITY

Our 5-point low centre of gravity base ensures the workstation remains firmly on the ground and upright in its day-to-day use. With 2 castors featuring brakes, you'll be confident the workstation will not end up accidentally blocking an emergency walkway.



306 Chart workstations Call us now for more info on 01635 866717 or email sales@freewaymedical.co.uk freewaymedical.co.uk 307





Freeway Medical

Unit 15-16, Colthrop Business Park, Colthrop Lane, Thatcham, Berkshire, RG19 4NB.

Tel: 01635 866 717 **Fax:** 01635 866 347

Web: freewaymedical.co.uk
Email: sales@freewaymedical.co.uk